ZF 325-1

TECHNICAL DATA SHEET

ZF 325 SERIESPRODUCT DETAILS



Description

- Robust design also withstands continuous duty in workboat applications
- Fully works tested, reliable and simple to install
- Design, manufacture and quality control standards comply with ISO 9001
- Compatible with all types of engines and propulsion systems, including waterjets and surface- piercing propellers, as applicable
- Suitable for high performance applications in luxury motoryachts, sport fishers, express cruisers etc
- Reverse reduction marine transmission with hydraulically actuated multi-disc clutches

Features

- Lightweight and robust aluminum alloy casing (sea water resistant)
- Case hardened and precisely ground gear teeth for long life and smooth running
- Output shaft thrust bearing designed to take maximum propeller thrust astern and ahead
- Smooth and reliable hydraulic shifting with control lever for attachment of push-pull cable
- Suitable for twin engine installations (same ratio and torque capacity in ahead or astern mode)
- Replaceable oil filter cartridge



ZF 325-1

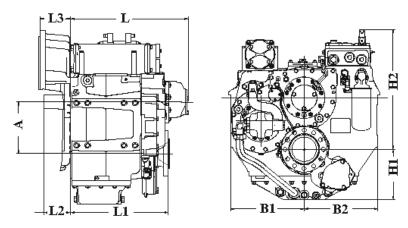
RATINGS

Ratios	Power Factor		Inpu		ut Power Capac		city		Max.	Max.	Max.
	kW/RPM	hp/RPM	kW	hp	kW	hp	kW	hp	kW	hp	RPM
Pleasure Duty - Diesel	2100 RPM		2300 RPM		2500 RPM						
1.167*, 1.225*, 1.459*, 1.727, 2.033	0.2594	0.3479	545	731	597	800	649	870	778	1044	3000
1.000	0.2432	0.3261	511	685	559	750	608	815	730	978	3000
2.500	0.2334	0.3130	490	657	537	720	584	783	700	939	3000
2.957	0.2043	0.2740	429	575	470	630	511	685	613	822	3000
Light Duty - Diesel				2100 RPM		2300 RPM		2500 RPM			
1.000, 1.167*, 1.225*, 1.459*, 1.727, 2.033	0.2340	0.3138	491	659	538	722	585	785	702	941	3000
2.500	0.2107	0.2826	442	593	485	650	527	707	632	848	3000
2.957	0.1881	0.2522	395	530	433	580	470	631	564	757	3000
Medium Duty - Diesel	,		1800 RPM		2100 RPM		2300 RPM			,	
1.000, 1.167*, 1.225*, 1.459*, 1.727, 2.033	0.1775	0.2380	320	428	373	500	408	547	533	714	3000
2.500	0.1669	0.2238	300	403	350	470	384	515	501	671	3000
2.957	0.1473	0.1975	265	356	309	415	339	454	442	593	3000
Continuous Duty - Diesel	1600 RPM		1800 RPM		2100 RPM						
1.000, 1.167*, 1.225*, 1.459*, 1.727, 2.033	0.1556	0.2087	249	334	280	376	327	438	467	626	3000
2.500	0.1450	0.1944	232	311	261	350	305	408	435	583	3000
2.957	0.1326	0.1778	212	284	239	320	278	373	398	533	3000

^{*} Special Order Ratio

ZF 325-1

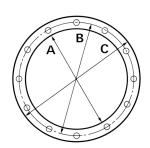
DIMENSIONS



А	B1	B2	H1	H2	L	L1	L2			
	Millimeter (mm)									
165.0	265.0	265.0	156.0	381.5	55.0					
	Inch (in)									
6.5	10.43	10.43	6.14	13.98	19.25	15.02	2.17			
Weight (kg) Weight (lb)				Amount	of Oil (I)	Amount of Oil (qt)				
130		28	287		.2	7.6				

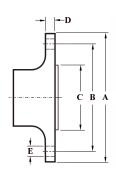
BELL HOUSING DIMENSIONS

		А		В		C		L3		Bolt Holes		
ا	Name			L	D		C		LS		Diameter	
		mm	in	mm	in	mm	in	mm	in	No.	mm	in
ĺ	SAE 1	511.2	20.13	530.2	20.87	554.0	21.81	45.0	1.77	12	12.0	0.47
ĺ	SAE 2	447.68	17.63	466.73	18.38	488.95	19.25			12	10.32	0.41



OUTPUT FLANGE DIMENSIONS

٨		F	2	C		D		Bolt Holes			
	A				C		U		Diameter (E)		
mm	in	mm	in	mm	in	mm	in	No.	mm	in	
170.0	6.69	140.0	5.51	115.0	4.53	16.0	0.63	12	16.2	0.64	



GENERAL INFORMATION

Duty Definitions

Pleasure Duty

Highly intermittent operation with very large variations in engine speed and power.

Average engine operating hours limit: 500 hours/year

300 hours/year for mechanical gearboxes

Typical hull forms: Planing

Applications: Private, non-commercial, non-charter leisure activities, no racing

Light Duty

Intermittent operation with large variations in engine speed and power.

Average engine operating hours limit: 2500 hours/year (for hydraulic transmissions smaller than ZF 2000 series, 2000 hours/year)

Typical hull forms: Planing and semi-displacement

Typical applications: Private and charter, sport/leisure activities, naval and police activities

Medium Duty

Intermittent operation with some variations in engine speed and power.

4000 hours/year

Average engine operating hours limit: (for hydraulic transmissions smaller than ZF 2000 series and workboat ZF W2700 series, 3500

hours/year)

Typical hull forms: Semi-displacement and displacement

Typical applications: Charter and commercial craft (example: crew boats), and naval and police activities

Continuous Duty

Continuous operation with little or no variations in engine speed and power.

Average engine operating hours limit: Unlimited Typical hull forms: Unsplacement

Typical applications: Heavy duty commercial vessels

Technical Notes

Duty Ratings

Ratings apply to marine diesel engines at the indicated speeds. At other engine speeds, the respective power capacity (kW) of the transmission can be obtained by multiplying the Power/Speed ratio by the speed. Approximate conversion factors:

- 1 kW = 1.36 metric hp
- 1 kW = 1.34 U.S. hp (SAE)
- 1 U.S. hp = 1.014 metric hp
- 1 Nm = 0.74 lb.ft.
- 1 Kg = 0.454 lb

Ratings apply to right hand turning engines, i.e. engines having counterclockwise rotating flywheels when viewing the flywheel end of the engine. These ratings allow full power through forward and reverse gear trains, unless otherwise stated. Contact your nearest ZF Sales and Service office for ratings applicable to gas turbines, as well as left hand turning engines, and marine transmissions for large horsepower capacity engines. Ratings apply to marine transmissions currently in production or in development and are subject to change without prior notice.

NOTE: The maximum rated input power must not be exceeded (see respective ratings in the technical data sheets).

Safe Operating Notice

The safe operation of ZF products depends upon adherence to technical data presented in our brochures. Safe operation also depends upon proper installation, operation and routine maintenance and inspection under prevailing conditions and recommendations set forth by ZF. Damage to transmission caused by repeated or continous emergency manoeuvres or abnormal operation is not covered under warranty. It is the responsibility of users and not ZF to provide and install guards and safety devices, which may be required by recognized safety standards of the respective country (e.g. for U.S.A. - the Occupational Safety Act of 1970 and its subsequent provisions).

Monitoring Notice

The safe operation of ZF products depends upon adherence to ZF monitoring recommendations presented in our operating manuals, etc. It is the responsibility of users and not ZF to provide and install monitoring devices and safety interlock systems as may be deemed prudent by ZF. Consult ZF for details and recommendations.

Survey Society Classification

In most cases, the maximum medium and continous duty ratings permitted by ZF are accepted in full by major classification societies. If classification is required, contact ZF regarding proper procedures (also for yacht service and ice classifications service).

Dimensions and Weights

Dimensions and weights refer to transmissions with bell housing (where appropriate) but excluding options such as: trolling valves, power take-offs, propeller shaft companion flanges, torsional couplings etc.

Torsional Vibration and Torsional Couplings

The responsibility for ensuring torsional vibration compatibility rests with the overall propulsion system integration responsible party. Compatibility check of torsional vibration must include excitations induced by engine governor. ZF cannot accept any liability for gearbox noise or for damage to the gearbox, the flexible coupling or to other parts of the drive unit caused by torsional vibrations. Contact ZF for further information and assistance.

For single engine powered boats, where loss of propulsion can result in loss of control, ZF recommends the use of a torsional limit stop. It is the buyer's responsibility to specify this option. ZF cannot accept any liability for personal injury, loss of life or damage or loss of property due to the failure of the buyer to specify a torsional limit stop.

ZF selects torsional couplings on the basis of nominal input torque at commonly rated engine speeds. Consult ZF for details concerning speed limits of standard offered torsional couplings, which can be below transmission limits. Special torsional couplings may be required for Survey Society requirements.